Review

Received: 31 May 2022 | Revised: 8 June 2022 | Accepted: 22 June 2022 | Published online: 18 July 2022

UDC 66-922

https://doi.org/10.31489/2022Ch3/3-22-13

M.S. Sagyndikov<sup>1, 2</sup>, R.M. Kushekov<sup>2</sup>, R.S. Seright<sup>3</sup>

<sup>1</sup>Satbayev University, Almaty, Kazakhstan; <sup>2</sup>KMG Engineering LLP, Kazakhstan; <sup>3</sup>New Mexico Institute of Mining and Technology, USA (\*Corresponding author's e-mail: Sagyndikov.marat.s@gmail.com)

# Review of Important Aspects and Performances of Polymer Flooding versus ASP Flooding

Polymer flooding is a promising and effective chemical Enhanced Oil Recovery (cEOR) technology. Polymer flooding is especially cost-effective, whereas other chemical flooding methods, such as Alkaline Surfactant Polymer (ASP), are not profitable and cause serious on-site problems (scaling, uptime decrease, injectivity issue, hard-breaking emulsions). Recent papers in the literature mention ~30 field polymer floods. Most of them reported technical success. Although, polymer flooding has been applied ~60 years, and it still requires further investigation to provide improvements. Thus, this paper describes important aspects and performances during for polymer flooding based on a review of recent projects, combined with the Kalamkas field experience. A comprehensive literature review examines the applicability range in temperature, brine salinity, water source selection, oil properties, formation type, and permeability. Water source selection has an essential role during pilot/field project design and is one of the most responsible technical and economic success decisions. Polymer slug design has been extensively analyzed especially for the high viscosity oil fields, the selected oil/polymer viscosity ratio was usually much less than one. We placed significant emphasis on clarifying observed high polymer injectivities. We conducted feasibility studies of some reported ASP floods to clarify that this technology is not profitable at current oil prices. Also, we performed TAN analysis of three Kazakhstan oil fields for screening of ASP flood.

Keywords: Polyacrylamide, polymer flood, chemical enhanced oil recovery (EOR), alkaline surfactant polymer (ASP), feasibility study.



Marat Sagyndikov heads the Enhanced Oil Recovery service at the KMG Engineering LLP. His research interests include a special core analysis, reservoir modeling, and oil recovery improvement using polymers and gels. He has extensive experience in a Polymer flood, dealing with all stages from R&D to engineering and field implementation. He holds a B.S. degree in Petroleum Engineer-

ing from China University of Petroleum and a M.S. degree in Reservoir Engineering from the Heriot-Watt University. Furthermore, He is doing a Ph.D. degree in Petroleum Engineering at Satbayev University.



Ruslan Kushekov is an engineer specialized in Enhanced Oil Recovery techniques at the KMG Engineering LLP. He holds a B.Sc degree in Oil and Gas Business from Kazakh-British Technical University and M.Sc degree in Petroleum Engineering from Nazarbayev University. He has defended a master's thesis on "Polyacrylamides adsorption in sandstone reservoirs" and has experience in maintenance and supervising of Polymer Flooding projects in Kazakhstani oilfields



Randall Seright heads the Reservoir Sweep Improvement group at the Petroleum Recovery Research Center of New Mexico Tech. His research focuses on developing methods to prevent fluid channeling through

reservoirs and to reduce excess water and gas production during oil recovery, especially using polymers and gels. He has extensive interests and experience in improving sweep efficiency during water flooding and chemical flooding. He holds a B.S. degree in Chemical Engineering from Montana State University (Bozeman) and a Ph.D. degree in Chemical Engineering from the University of Wisconsin (Madison). He worked for Exxon Production Research Company for eight years before joining the PRRC. He is a life member of the Society of Petroleum Engineers. He has provided short courses on Polymer Flooding and Water Shutoff in 18 countries. He received the SPE/DOE IOR Pioneer award in 2008 for his work on using polymer and gels to improve oil recovery.

#### Content

List of abbreviations

Review Plan

Introduction

1 Polymer Flood Implemented Reservoir Conditions

2 Polymers and Injection Parameters

3 Chemical (ASP) flood risks and feasibility assessment

Conclusions & Observations

Acknowledgements

References

# List of abbreviations

ASP: alkaline surfactant polymer

ATBS: Acrylamide-Tertiary-Butyl Sulfonate

bbl: barrels of oil Ca<sup>2+</sup>: calcium CO<sub>2</sub>: carbon dioxide

cp: centiPoiseDa: Daltons

EOR: enhanced oil recovery ESP: electrical submersible pumps HEC: hydroxyethylcellulose

HPAM: hydrolyzed polyacrylamide

IFT: interfacial tension

kg: kilograms

km<sup>2</sup>: kilometers square

m: meters

m<sup>3</sup>/d: cubic meters per day

md: milliDarcy

mg KOH/g: milligrams of potassium hydroxide per gram of oil

Mg<sup>2+</sup>: magnesium MW: molecular weight

N<sub>2</sub>: nitrogen

NVP: N-Vinyl-Pyrrolidone OOIP: original oil in place PCP: progressing-cavity pumps

PF: polymer flooding ppb: parts per billion ppm: parts per million PV: pore volume RF: recovery factor SP: surfactant polymer

STOIIP: stock tank oil initially in place

TAN: total acid number TDS: total dissolved salts

## Review Plan

*Inclusion and Exclusion Criteria:* The present review is focused on polyacrylamides and biopolymers used in oil and gas industry as an displacement agent to enhance oil recovery from the reservoirs.

The review data mostly cover the technical papers and publications with the current polymer flooding experience. Thus, over the 50 papers were investigated to collect the main data from the polymer field projects. Most of them were taken from the leading oil and gas resource OnePetro. A lot of scientific journals from sources such as Scopus and Web of Science were also cited. The keywords used for the search were 'chemical EOR', 'polymer flooding', 'polyacrylamides', 'polymer injectivity', 'chemical stability of polymers', 'thermal stability of polymers', 'polymer flooding field results' etc. No statistical methods were used in this review.

#### Introduction

Only 3–5 % of global oil production can be attributed to enhanced oil recovery (EOR) [1]. This fraction is expected to grow, even for reservoirs with harsh conditions that do not allow for efficient oil production [2]. There are commonly several directions of EOR [3]: gas (CO<sub>2</sub>, N<sub>2</sub>, hydrocarbon, immiscible), thermal (steam, hot water, in-situ combustion, SAGD), chemical (polymer (P), surfactant polymer (SP), alkaline surfactant polymer (ASP) floods) and others (microbiological). Gas injection is used as an agent for a pressure maintenance system, and usually starts near the beginning of the field production (secondary recovery). Also, a central aspect is the availability of a gas source. For example, most EOR gas projects in the USA, Canada, and China are neighboring huge CO<sub>2</sub> reservoirs/fields [4, 5]. Some operators inject gas for utilization purposes and mask it as an EOR technique [6-8]. Thermal EOR is generally effectively applicable for heavy oil fields, where viscosity ranges from 100–10 000 cp or even higher. But implementation of thermal methods is mainly limited by heat losses [9–11]. Heat losses can occur due to the initial reservoir condition (high thermal conductivity of the upper and/or lower impermeable layers, reservoir depth), development stage (high formation water saturation near injection wells), and infrastructure (well construction type, completion, tubing). Also another critical issue is the obtainability of the freshwater source. In contrast, chemical EOR does not have the limitations mentioned above. Hence it has been widely used in sandstone fields, especially at the late development stage. Furthermore, polymer flooding (PF) is often the most feasible chemical EOR technology. Especially, polymer flooding has prominance, where ASP/SP flooding is not profitable and causes serious on-site problems (scaling, uptime decrease, injectivity issue, hard-to-break emulsions) [12–15]. In addition, this paper describes the economic viability of ASP flooding based on some field case studies from the literature.

The principle of polymer flooding is to increase the viscosity of injected water and thereby develop a more favorable mobility ratio between displacing water and oil in place [16]. This approach reduces or avoids water fingering caused by geologic heterogeneities [17]. The favorable conditions for effective implementation of polymer flooding have been changed and improved by the augmented understanding of its mechanism over the last 60 years. The aim of this paper is to understand how the range of these conditions has changed and the current stage of development. The paper reviews some parameters such as oil viscosity, reservoir temperature, permeability, water ion composition, salinity, polymer concentrations, and injected volumes. Observations on required injection volumes have been described based on the Kalamkas oilfield experience. Water source selection has an essential role during pilot/field project design and is one of the most responsible technical and economic success decisions. Polymer slug design has been extensively analyzed, and it has been shown that achieving a unit oil-polymer viscosity ratio is not required, especially for high viscosity oil fields. Nevertheless, achieving a unit mobility ratio is desirable (to minimize viscous fingering), although it is not always practical because of injectivity constraints. Therefore, we placed significant emphasis on clarifying observed high polymer injectivities. Also, we performed a total acid number (TAN) analysis of three Kazakhstan oil fields for screening for ASP flood.

# 1 Polymer Flood Implemented Reservoir Conditions

Reservoir Depth, Temperature, and Salinity. Table 1 summarizes the main reservoir characteristics of many recent field projects. As the table shows, the majority of polymer flood projects are conducted in relatively shallow reservoirs with a depth of 1 600 m (except the Abu Dhabi case of 2 650 m). The reason is that shallow reservoirs have lower temperatures, which promotes polymer stability. Polymer degradation can be substantial at high temperatures (over 70 °C according to [18]). Thermal degradation of partially hydrolyzed polyacrylamides usually involves increased hydrolysis of HPAM amide groups, leading to precipitation with divalent cations (Ca<sup>2+</sup>, Mg<sup>2+</sup>). Incidentally, salinity and hardness often exhibit a linear relationship, which was obtained by analysis of several projects shown in Figure 1. Data were taken from fields such as West Koyot, Pelican Lake, Buracica, Bohai bay, Kalamkas, and others. Moreover, the interactions of hydrolyzed polymers with divalent cations lead to the reduction of polymer coil size. As a result, a decrease in solution viscosity or even polymer precipitation occurs [19, 20]. However, , the inclusion of copolymers/monomers such as ATBS (Acrylamide-Tertiary-Butyl Sulfonate) and/or NVP (N-Vinyl-Pyrrolidone) enhances the thermal stability substantially [21–23] and allow polymers to be tolerant up to 120 °C. According to the table, many polymer flooding projects, especially in Kazakhstan, are conducted using monomer-modified polymers and show promising results even at high salinities [24–28].

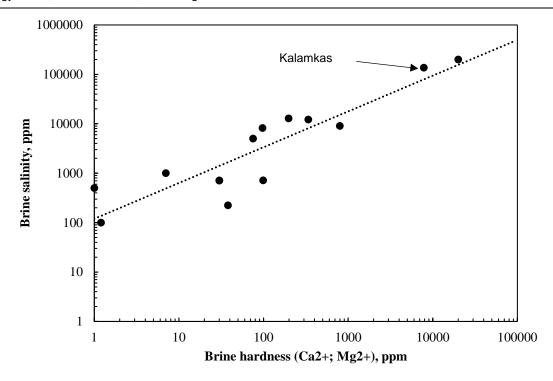


Figure 1. Relationship of water hardness to water salinity from different polymer flood projects

Formation Permeability. The permeability of reservoirs affects the molecular weight (MW) of polymers used. The weight and size of polymer molecules are critical since larger polymer molecules tend to plug in relatively small pore throats, reducing the permeability and solution concentration. This process is called mechanical entrapment, which negatively affects the propagation of polymer in the reservoir [2, 17, 29]. Theoretically, less retention is expected as permeability increases. Therefore, experience-supported recommendations for polymer selection depending on polymer weight have been made by Wang et al. [30]. The minimum permeability required for successful polymer flooding is in the range of 100-300 md, and MW should generally be not greater than 17–25 million Daltons. This statement is supported by Table 1, where the permeability is mostly greater than than 100 md, while the average permeability is around 2 000 md.

Oil viscosity. Recent years in the history of polymer flooding (especially in Canada) have made it clear that achieving a favorable mobility ratio close to 1 or less is not always the primary goal, but to reduce it as much as possible. As many field experiences show, injecting the same or close viscosity to live oil may be unnecessary. The fact that end-point relative permeability to water is usually much less than that to oil is often used to justify why the injected polymer viscosity can be less than oil viscosity. This approach has been applied to Canadian fields, where oil viscosity reaches 15 000 cP, and a "favorable" mobility ratio cannot even be achieved. Nevertheless, the experience of oilfields such as Pelican Lake, Seal, Mooney, East Bodo, etc. shows that polymer flooding can effectively produce more oil even if the oil is heavy. Many of these fields experienced an unsuccessful thermal injection, which becomes non-profitable in deep and/or thin reservoirs and requires a lot of energy [31]. Besides that, the design of the injected polymer viscosity is commonly based on the optimum economic output (i.e., net present value) according to reservoir modeling and feasibility studies. Some of these concepts are presented in literature sources [28, 32, 33].

Polymer flooding conditions in world projects

Depth, m

550-675

1 082

Status

Field scale (Al

Khalata)

Pilot (J-Pad)

Formation

thickness

m

5

3 - 5.5

6

Po-Brine Live oil Temper-Permeabilsalinity, viscosity. rosity ature, °C ity, md % ppm ср 7 10 25-30 46 100-2 000 4 600 90 21.7 32 500-5 000 27 500 300

Table 1

#

1

[37-39]

Field

Marmul, Oman [34–36]

Milne Point, Alaska, USA

Continuation of Table 1

		1		T			tinuatio		
				Formation	Temper-	Po-	Permeabil-	Brine	Live oil
#	Field	Status	Depth, m	thickness,	ature, °C	rosity,	ity, md	salinity,	viscosity,
				m		%	_	ppm	ср
1	2	3	4	5	6	7	8	9	10
3	Captain (offshore), UK [40–42]	Pilot (SUCS)	914	<36.6	30.5	31	5 000	N/A	80
4	Dalia/Camelia (offshore), Angola [43, 44]	Pilot (DAL-710, 713, 729)	800–1 000	6–10	45–56	_	>1 000	117 700	1–11
5	Daqing, China [32, 45]	Field scale	1 000	6.1	45	25	1 100	3 000-	9
								7 000	-
6	Shengli, China [46]	Field scale	1 230	7.9–30.5	71	33.5	1 800	3 900	50-150
7	Shuanghe, China [47]	Pilot (Dong- Gudao)	1 460	25.2	72	20	422	4 356	7.8
8	Bohai bay, China [48]	Pilot (Layer II)	1 300– 1 600	15–25	65	31	2 000	9 374	24–452
9	Tambaredjo, Suriname [49]	Pilot (Block-X)	375–425	13.7	36	33	3 000– 10 000	10 000	300–1 100
10	East–Messoyakhskoe, Russia [50]	Pilot (T1-sand)	800	15–50	16	28–30	50–5 000	N/A	111
11	Matzen, Austria [51–53]	Pilot (PK1-3)	1 150	20	50	20-30	500	25 000	19
	Carmopolis, Brazil [54, 55]	Pilot (8 TH)	700	50	50	12–22	100	20 000	70–120
13	Canto do Amaro, Brazil [54, 55]	Pilot	500	8	55	22	204	500	7
14	Buracica, Brazil [54, 55]	Pilot (Pilot-1)	305	20–40	60	20	150-400	33 000	11
	Diadema, Argentina [56,	Pilot (Pilot-1)	900	4–12	50	30	500	16 000	100
16	57] El Corcobo, Argentina [58, 59]	Pilot	650	0.5–18	38	27–33	500–4 000	46 000	160–300
17	Bockstedt, Germany [60]	Pilot	1 200	15	54	24-30	2 000	186 000	11–29
	East Bodo, Canada [9]	Pilot	794	3.2	27	30	1 000	25 000–	600–2
10	East Bodo, Callada [9]	Filot	794	3.2	21	30	1 000	29 000	000-2
19	Mooney, Canada [61, 62]	Pilot (11-14 pattern)	875–925	3–5	29	26	1 500	N/A	300–600
20	Seal, Canada [10, 62]	Pilot	600–650	8.5	20	27-33	3 000-	N/A	3 000-
							5 800		7 000
21	Caen, Canada [10, 63]	Pilot	930	2.9	21	26.5	500-2 000	13 509	69.5–99
	Wainwright, Canada [64]	Pilot (Suffield area)	650	-	_	30	300	72 000	100–200
23	Pelican Lake, Canada [11,65]	Pilot (B pool)	300–450	1–9	12–17	28–32	300–5 000	N/A	1 650– 15 000
24	Mangala, India [66–68]	Pilot (NE-5)	600	24–40	<62	21–28	5 000	7 140	9–22
	Abu Dhabi [69]	Single well injection test	2 650	20	>93	20–30	10–1 000	>200 000	1
26	Nuraly	Pilot	1 550	10	81	19	368	57 000	0,91
	East-Moldabek, Kazakh-	Pilot scale	250	10	25	35	1 500	140 000	400
	stan [25]	riiot scale	230	10	23	33	1 300	140 000	400
28	Zaburunje, Kazakhstan [25]	Pilot (FM1)	875	10	38	30	230–1 000	145 000	20
29	Kalamkas, Kazakhstan [24, 27, 28]	Industrial pilot scale	746	10–20	39	28	946	136 211	16
Note	e: all 29 fields are sandstone		t the Abu I	Dhabi (carb	onate-lir	nestone	) oil field.	•	

Figure 2 shows a radar diagram of the major screening parameters for polymer flooding, showing the polymer flooding applicability range. Wide ranges are associated with most parameters, and the ranges have been expanded due to the growth in the understanding of the technology and its refinement during the past 60 years. However, temperature and depth of formation remain the weakest side of polymer flooding. Even if new monomer-modified co- and terpolymers are showing promising laboratory results [22, 23, 70–72], there

are no real field implementations where the formation temperature is greater than 109 °C [73]. Nevertheless, the radar chart provides an excellent visual representation of observations made previously in this work.

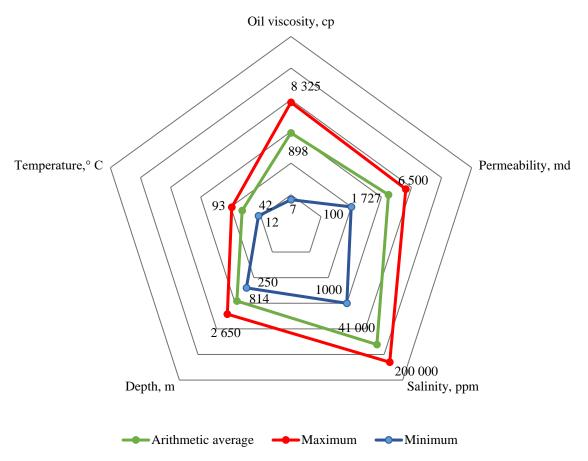


Figure 2. Main screening parameters for polymer flood according Table 1

# 2 Polymers and Injection Parameters

**Polymers used in EOR.** Table 2 summarizes the main injection parameters during the polymer flooding. According to many authors [2, 16, 17, 74], there are two main types of polymers in terms of their origin: synthetic polymers or polyacrylamides (PAM) used in paper production and biopolymers used in the food industry as a thickener. In early polymer flood applications, polyacrylamides were used much more frequently than biopolymers due to their efficient manufacturing environment and commercial availability. This tendency continues these days because over 95% of polymer floods are based on polyacrylamides. Also, it is essential to highlight that polyacrylamide is mainly used in its partially hydrolyzed form (HPAM). The main representative of biopolymers is xanthan gum (derivation of micro-organism *Xanthomonas campestris*) [75, 76], which is characterized by semi-rigid molecules, whereas the structure of polyacrylamide molecules is flexible long chains [77]. Understanding the structure of molecules and microscale studies reveals each polymer type's key features. Thus, the primary polymer parameters such as stability to temperature, high water salinity, mechanical degradation, biodegradation, dissolvability, viscosifying characteristics, adsorption to the rock surface, etc. are noted.

There are many laboratory and simulation studies [78-81] that confirm HPAM benefits in viscosifying characteristics, biodegradation, and injectivity over biopolymers. Alagic et al. [80] states that biopolymers are often sensitive to biodegradation, and it is important to protect them against potential microbial degradation. On the other hand, Al-Murayri et al. [82] indicated that biopolymers are more stable in the presence of oxygen and H<sub>2</sub>S in any concentration, while high concentrations limit stability for HPAM. Seright and Skjevrak [83] suggest that HPAM degradation can be mitigated by keeping dissolved oxygen at an undetectable or acceptable level (as close to zero as practical). For this reason, modern polymer injection units pro-

vide nitrogen blanketing in the polymer preparation system to prevent air contact with the solution [26]. Specialized equipment for HPAM solutions was also mentioned in many works [37, 44, 84]. For example, Abbas et al. [84] argue that specialized equipment is essential in the field conditions to overcome problems with dissolving HPAMs (e.g. fish-eyes and gels). In contrast, such dissolution problems are not observed for hydroxyethylcellulose (HEC) biopolymers. Seright et al. [85] confirmed that xanthan solution is more resistant to mechanical degradation showing pseudoplastic behaviour during coreflooding experiments. In addition, synthetic HPAMs lack thermal and brine hardness stability, as will be discussed below. But, the main conclusion for the polymer's limitations is made by Ryles [18] who observed that the main challenge lies with high temperature rather than high salinity. Despite these disadvantages, HPAM is still the most widely used polymer in the world. An internet search suggests that ~4×10<sup>9</sup> lbs of HPAM/PAM are produced each year, whereas only ~4×10<sup>7</sup> lbs of xanthan are produced. Thus, HPAM production (and availability) is roughly 100 times greater than xanthan (the most extensively produced biopolymer). The price of xanthan (per weight) is 3–6 times greater than that of HPAM. This information is from a combination of internet and confidential sources.

A major factor that aids the application of polymer flooding is the the current price for large HPAM purchases (~\$2–2.5/kg) is actually less than that in 1980 (~\$4–5/kg). This fact is remarkable because the Consumer Price Index in the USA (the average cost of goods and services) has more than tripled since 1980. Much of the credit for keeping HPAM prices must go to the HPAM manufacturers. However, some credit must also be given to several large-scale polymer floods (Daqing, Mangala, Pelican Lake) that played a significant role in providing the market and promoting low-cost polymers. Interestingly, the primary justification (used by big oil companies) for eliminating EOR in 1986 was that the "cost of chemicals would always rise in direct proportion to the price of oil." The reality of HPAM price history emphasizes that technical and economic advances can upend conventional wisdom at a particular time.

**Polymer Injection Design.** A literature review reveals that polymer concentrations were in a wide range of 300–2 750 ppm and, on average, was 1 570 ppm, as shown in Fig. 3. Furthermore, the viscosity range was 3-300 cp and in average was 41 cp. Only a minority of field projects used polymer viscosity higher than 40 cp. On the other hand, some projects used relatively low polymer concentrations and achieved considerable viscosity—because low-salinity (or fresh) water was used [86–88] (#26 line in Table 2). The selection of the process water source has crucial importance and should satisfy the following concepts: 1) compatibility with reservoir rock & fluids (no clay swelling/migration should occur; 2) low cost and existing infrastructure; 3) high potential production capacity; 4) salinity (especially divalent cations) as lower as practical; 5) chemical stability; 6) dissolved iron, oxygen, TDS, oil contents as low as possible (absence is an ideal case); 7) if dissolved iron exists in the process water dissolved oxygen level should be controlled as low as possible (at a maximum <200 ppb based on [83] and <46 ppb based [89]).

**Polymer Injectivity.** Injectivity issues are important and of high current interest in polymer flooding technology. Besides creating a high-pressure displacement front in-situ, providing a sufficient injection rate is also essential. Moreover, in unfractured vertical injection wells, simple Darcy-law calculations reveal that polymer injectivity relative to water should be reduced by at least 80% [85]. In contrast, most field projects summarized in Table 2 reported relatively high polymer injectivity. Furthermore, the Kalamkas field case [24] demonstrated that polymer injectivity was roughly 4 times greater than water injectivity. Previous work has shown that the viscoelastic (or shear-thickening) behavior of HPAM polymers occurs at high fluxes, and as a consequence induces a fracture to form and extend in the well [90]. The presence of fractures during the polymer flood is consistent with the fact that most of the worldwide polymer flood projects inject into vertical wells above the formation parting pressure [33, 85, 87, 91–93]. In contrast, if fractures or fracture-like features are not present during polymer injection, achieving a favorable economical injection rate and acceptable voidage replacement ratio (e.g., the same as during a waterflood) are not practical. Also, Sagyndikov et al. [27] demonstrated that these induced fractures reduce polymer mechanical degradation to a level that mitigates this degradation concern in a field setting.

Thomas et al. [94] have investigated injectivity prediction difficulties by reviewing some polymer field projects. The authors conclude that improving injectivity prediction is needed as pessimistic predictions are often obtained and can lead to the evaluation of polymer volumes that can be injected. The paper suggests further investigations using simulation processes, especially in reconsidering reservoir properties such as near-wellbore fractures and modeling polymer rheology and its features. Table 2 represents a modified summary of the polymer projects injectivity data presented by Thomas et al. [94].

Table 2

# Polymer formulation and injectivity of PF projects

	I	1		D 1	D 1	D.		_
,,	F: 11	Polymer	Mw, mil-	Polymer con-	Polymer	Porcess	Injection	w
#	Field	type	lion Da	centration,	viscosity,	water salini-	rate, m <sup>3</sup> /d	Injectivity issues
				ppm	сP	ty, ppm		
1	2	3	4	5	6	4.500	8	9
1	Marmul, Oman	HPAM	18–20	-	15	4 500	250-750*	No (fractures)
2	Milne Point,	HPAM	N/A	1 600–1 800	45	2 500	350 and	Initially no (de-
	Alaska, USA						95*	creased after 7
								months)
3	Captain	HPAM	18	~2 000	20	_	4 710 then	No
	(offshore), UK						2 041*	
4	Dalia/Camelia	HPAM	12-16	900	2.9	25 000-	2 385*	No
	(offshore),					52 000		
	Angola							
5	Daqing, China	HPAM	N/A	2 000–2 500	40-300	700	0.14-0.2	Mostly no (hydrau-
							PV/yr**	lic fracturing ap-
								plied if needed)
6	Shengli, China	HPAM	17	2 000	25-35	3 900	_	_
7	Shuanghe,	HPAM	N/A	1 090		fresh water		_
	China	(S625+S52	1 1/1 1	1 0 / 0	o at o ipin	110011 ((4001		
		5)						
8	Bohai bay,	Associative	20	1 750	77.6–131	_	_	_
	China	polymer	20	1,30	77.0 131			
9	Tambaredjo,	HPAM	N/A	<2 500	45 then	500	150-450*	No (fractures)
7	Suriname	Flopaam	1 <b>\</b> / /A	<2 300	125	300	130-430	No (fractures)
	Surmanie	3630S			123			
10	East-	HPAM	20	1 830	30 at 7.34		150*	No
10		прам	20	1 830		_	130**	NO
	Messoyakhskoe,				s–1			
	Russia				80 at res.			
1.1	3.5	TIDANA	<b>7</b> 10	000	cond.	22.000	400*	NT (C )
11	Matzen, Austria	HPAM	5–10	800	1.6–4.6 at	23 000	400*	No (fractures)
		Flopaam			res. cond.			
	~	3630S	- 10	4 000	•	700		
12	Carmopolis,	HPAM	5–10	1 000	30	500	165*	No
	Brazil							
13	Canto do	HPAM	5–10	750	10	_	200-300**	No
	Amaro, Brazil							
	Buracica, Brazil	HPAM	20	500	40	100	60-120**	No
15	Diadema,	HPAM	N/A	1 500–3 000	70	16 000	1 000**	No
	Argentina	Flopaam						
		3630S						
16	El Corcobo,	HPAM	N/A	500	20–25	1 044	1 000**	No
	Argentina							
17	Bockstedt,	Biopolyme	18-20	300	25	_	135**	No (after reperfora-
	Germany	r						tion and acidizing)
	_	Schizophyl						
		lan						
18	East Bodo,	HPAM	20-25	1 500	50-60	_	200*	No (horizontal
	Canada							wells)
19	Mooney,	HPAM	20	1 500	20-30	_	_	No (horizontal
	Canada							wells)
20	Seal, Canada	HPAM	20	1 000–1 500	25–45	2 500-11	_	No (horizontal
	, canada	Flopaam	0	- 555 1 550		000		wells)
		3630S						5115)
21	Caen, Canada	HPAM	N/A	1 300	32	15 287	800*	No
	Cacii, Canada	Flopaam	1 1/ /1	1 300	32	13 201	500	140
		3630S						
<u></u>	l	20202			<u> </u>			

# Continuation of Table 2

#	Field	Polymer type	Mw, million Da	Polymer concentration, ppm	Polymer viscosity, cP	Porcess water salini- ty, ppm	Injection rate, m <sup>3</sup> /d	Injectivity issues		
1	2	3	4	5	6	7	8	9		
22	Wainwright,	HPAM	20	2 100-3 000	25	72 000	_	No (after installing		
	Canada							booster pumps)		
23	Pelican Lake,	HPAM	20	600-3 000	13–25	_	_	No		
	Canada	Flopaam								
	(2006)	3630S								
24	Mangala, India	HPAM	18-20	2 500-3 000	15-20	5 400	~740*	No		
	(2014)	Flopaam								
	·	3630S								
25	Abu Dhabi	HPAM	N/A	500-2 400	1.2-5.5	>200 000	144*	No		
		(ATBS)								
26	Nuraly (2014-	HPAM	14	500	6	1 300	80-220*	No		
	2019)	Flopaam								
		5115 VHM								
		AL-777								
27	East-Moldabek,	HPAM	N/A	2 400	23	140 000	50*	No		
	Kazakhstan	Flopaam								
	(2019)	1630S								
28	Zaburunje,	HPAM	N/A	1 950	15	135 000	740**	No		
	Kazakhstan									
	(2014)									
29	Kalamkas,	HPAM	14	2 000	24	98 722-	300*	No (fractures)		
	Kazakhstan	R-1 and				108 914				
	(2014)	Superpush-								
	er K129									
Note	s: * — injection r	ate for 1 wel	l; ** — ful	l field injection	rate.					

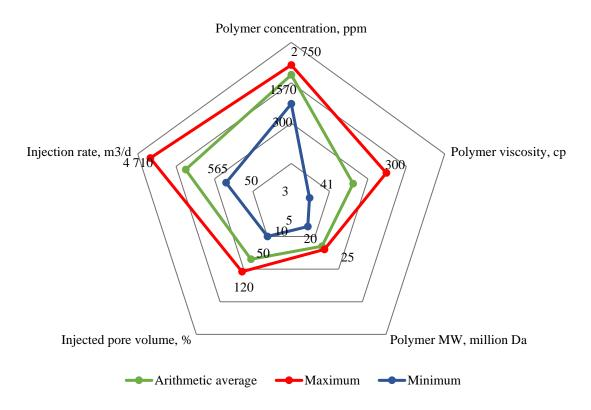


Figure 3. Polymer injection parameters for polymer flood according Table 2

CHEMISTRY Series. 2022

**Polymer viscosity and slug design.** Determining the desired viscosity of the polymer solution is a key objective of designing the polymer flooding project since it strictly affects project feasibility. A simple method to estimate desired viscosity has been developed by Sorbie and Seright [95]. As the authors say, the base-case method helps determine the target polymer viscosity by simply multiplying waterflood end-point mobility ratio times the permeability contrast (highest permeability divided by the lowest permeability. Thus, the measurement of water and oil relative permeabilities is key for the polymer flood design.

Table 3 summarizes the main reservoir development parameters (mobility ratio & permeability contrast) in the comparison of PF design (viscosity, slug size), implemented conditions (number of injectors & producer, watercut) and an achieved result (incremental recovery factor — RF).

As the polymer solution is a shear-thinning (non-Newtonian) agent, it is strongly recommended to consider its apparent viscosity (dependent on the shear rate). Typically, polymer viscosities are evaluated at a shear rate of 7.34 s<sup>-1</sup>, which has been accepted as the industry standard (corresponds to 6 rpm of UL adapter on Brookfield viscosimeter). In fact, typical shear rates in reservoir conditions (deep from well perforations) can be lower (depending on permeability, well spacing, and injection rate, so the apparent viscosity could be higher. In addition, reservoir temperature should be considered while measuring the polymer solution viscosity since the higher the temperature, the lower the viscosity is expected.

Sheng [96] and Seright [33] show that over the 60-year history of polymer flooding (PF), the concentration and volume of polymer injection have increased over time. Whereas the slug volume in the 1960–1980 period was around 5–17 % of the pore volume, in the last 20 years the volume has reached 120% (Daqing field, PRC). The increase in volume is due to the absence of a residual resistance factor effect, i.e., the absence of a post-effect when polymer wells are converted to water injection. Testing on physical reservoir models has shown that the viscous fingering of the polymer bank has occurred in the high permeable zone, thereby not involving the low-permeable zone. This phenomenon has been clearly demonstrated by a field example from the Kalamkas field [27].

**Horizontal wells for polymer flooding.** Up to the mid 1990s, before the widespread use of horizontal wells, accepted screening criteria [97] advocated that 150 cp was the upper limit of oil viscosity for polymer flooding applicability. The introduction of horizontal wells has allowed polymer flood applications with much higher oil viscosities [11, 33, 87, 98]. In particular, horizontal wells considerably increase injectivity, reservoir acess, and sweep efficiency, relative to vertical wells.

 $$\operatorname{Table}$$  3 Reservoir development parameters accepted for polymer flooding projects

#	Field	End Mobility Ratio	Perm. Contrast	Polymer viscosity, cP	Injected Volume, PV	I/P*	Water Cut before PF, %	Incremental RF, %
1	2	3	4	5	6	7	8	9
1	Marmul, Oman (2010)	~40	10:1	15	ı	27/–	~90	~10 expected
2	Milne Point, Alaska, USA	>20	10:1	45	_	2/2	~65	~10 expected
	(2018)					(horizontal)		_
3	Captain (offshore), UK	31	_	20	-	1/1	85	~16
	(2011-2013)					(horizontal)		
4	Dalia/Camelia (offshore),	_	10:1	2.9	0.5	3/-	>40	3–7 expected
	Angola (2010)				expected	(deviated)		
5	Daqing, China (2008)	9,4	4:1	40-300	0.4-1.2	_	95	15–18
6	Shengli, China (2008-2013)	_	_	25-35	>0.4	55/84	95	3.7
7	Shuanghe, China	_	4:1	93 at 3 rpm	0.4	_	91	10.4
	(1994-1999)			_				
8	Bohai bay, China (2005)	_	4:1	77.6–131	0.31	10/35	>80	7.1
9	Tambaredjo, Suriname	_	12:1	45 then 125	0.65	3/9	80	11
	(2008-2015)							
10	East-Messoyakhskoe, Russia	30	_	30 at 7.34 s <sup>-1</sup>	0.1	2/4	>90	_
	(2017-2019)			80 at res.		(horizontal)		
				cond.				
11	Matzen, Austria (2011)	_	_	1.6–4.6 at	_	2/6	~90	~10 expected
	, ,			res. cond.				

Continuation of Table 3

	1						1	
#	Field	End Mobility Ratio	Perm. Contrast	Polymer viscosity, cP	Injected Volume, PV	I/P*	Water Cut before PF, %	Incremental RF, %
1	2	3	4	5	6	7	8	9
12	Carmopolis, Brazil (1997-2003)	12	_	30	0.1	4/21	10	_
13	Canto do Amaro, Brazil (2001-2008)	2–5	_	10	0.16	2/6	6	_
14	Buracica, Brazil (1999-2003)	3	_	40	0.73	2/7	8	_
	Diadema, Argentina (2007)	80	9:1	70	0.8	5/19	96	6–8 expected
	El Corcobo, Argentina (2012)	_	_	20–25	_	6/22	~85	6–10 expected
	Bockstedt, Germany (2013)	_	3:1	25	_	-/4	>90	_
	East Bodo, Canada (2006)	42	_	50–60	ı	1/12	95	20 expected
19	Mooney, Canada (2008-2010)		_	20–30	ı	2/3 (horizontal)	90	18
20	Seal, Canada (2010)	_	_	25–45	_	3/4 (horizontal)	~18	8.8
21	Caen, Canada (2010)	44–64	4:1	32	0.6	2/10 (horizontal)	96	7–12 expected
22	Wainwright, Canada (2009)	_	_	25	0.5	13/24	_	_
23	Pelican Lake, Canada (2006)	165	4:1	13–25	ı	_	90	25 expected
24	Mangala, India (2014)	28	10:1	15–20	~0.7	86/—	77	23
25	Abu Dhabi (2021-2022)	1.8	10:1	5.5	N/A	1/-	N/A	N/A
26	Nuraly (2014-2019)	0.7	30	6	0,153	4/22	81	
	East-Moldabek, Kazakhstan (2019)	_	_	30	0.035	2/17	~85	5.7–7.7
28	Zaburunje, Kazakhstan (2014)	_	_	19	0.17	4/63	~90	2.3
29	Kalamkas, Kazakhstan (2014)	7	4:1	24	0.075	2/23	~90	9 (expected)

# 3 Chemical (ASP) flood risks and feasibility assessment

The alkali/surfactant/polymer injection was first invented in 1983 by Krumrin and Falcone in the laboratory to achieve the synergetic effect of the chemicals. After 10 years, in 1993, the first field-scale implementation was conducted in the West Kiehl Field, Wyoming, USA, reported by Clark et al. [99]. The pilot test was successful, leading to the production of 26 % of original oil in place (OOIP) in 2.5 years. Later, other countries such as Canada, India, and Russia implemented field pilot tests. Finally, the largest field-scale implementations were started in China in 2014. According to Wang et al. [100], the widespread use of polymers in Chinese fields provided solid foundations for ASP flooding. This point of view was also supported by laboratory experiments conducted by Aitkulov et al. [101], which indicated more enhanced oil recovery of ASP after polymer flooding rather than after waterflooding.

The synergetic effect of ASP flooding is based on mechanisms induced by each of three chemicals: polymers, which create a stable piston-like displacement front; surfactants, which decrease interfacial tension (IFT) between oil and water; and alkalis, which mitigate surfactant adsorption and create in-situ soaps to decrease IFT. These three mechanisms improve the ability of the oil to flow in porous media involving untouched zones of reservoir.

To better understand the effect of ASP on oil production growth, especially the mechanism underlying the surfactant-oil interaction, it is necessary to examine the main studies on microemulsion types [3, 102,

CHEMISTRY Series. 2022

103]. There are three types of microemulsions formed when oil and surfactant come into contact in the reservoir, based on Windsor's [104] terminology. Thus, Type II (–), Type III, and Type II (+) have been detected depending on brine salinity level. These Windsor types can be well described by ternary diagrams. Type II (-) means a two-phase environment at low salinities where only water and oil are presented. Then, it moves to the Type III microemulsion at medium salinity where three phases exist in equilibrium: water, oil, and microemulsion (middle phase). Type III is the transitional stage from Type II (–) to Type II (+) or vice versa, where Type II (+) also has two phases, but at high salinity: water and microemulsion. Type II (–) and Type II (+) can coexist in the Type III environment since Nelson and Pope [103] did not observe type-to-type behaviour in EOR processes. In general, Type III is the most favorable condition for effective oil displacement in porous media since the pure oil phase and lowest IFT are achieved. Based on this theory and these processes, the evaluation of ASP formulation (phase behaviour tests) is conducted to reach successful ASP flooding projects. If the formulation fits reservoir conditions, over 20 % of incremental oil recovery can be accomplished, which is almost two times greater than polymer flooding.

Although ASP flooding seems promising in the laboratory as a tertiary recovery method, field experience has revealed several complicating features of the technology. Thus, it has been observed that the main problems while ASP flooding is related to operational arrays [12–15]. The scaling problem is the most common among ASP flood projects, and it creates the need to redesign surface facilities from ASP solution preparation units to production and processing units. Experience in China has shown that frequent pump failures have greatly shortened pump-checking time to tens of days [105]. Figure 4 represents some pictures of scaling accumulated on stators of progressing-cavity pumps (PCP) in the Daqing oilfield. ASP flooding in the Mangala field led to impairment of the artificial lifting system. As a result, jet pumps were accepted as suitable instead electrical submersible pumps (ESP) [106]. The simple explanation for scale formation in the tubes is the significantly high pH level of the injected water, caused by the large amounts of alkali added [107]. Apart from reconsidering the artificial lift systems, it is also required to implement chemical techniques such as scale inhibitors and chemical-feeding systems [15], which certainly increases project operational costs.





Figure 4. Scaling PCP rotors in Daqing ASP flooding area [105]

Another complicating feature during production can be viscous hard-to-break emulsions, as was observed in several pilots in China. Guo et al. [15] reported that the maximum emulsion viscosity of the produced fluid reached 487 cp during strong alkali injection (NaOH). Some cases show great emulsion viscosities which are 10 times greater than injected ASP solution. The authors acknowledge that the phenomenon is not well understood, but the presence of emulsions and their problems remain a fact. The main associated problem is the loss of production. Therefore, potential emulsification issues should be envisaged preliminary as it was done in the Bhagyam field having additional demulsifier injection wells near producers [12]. Also, Finol et al. [13] have reported preliminary laboratory experiments on identifying cost-effective demulsifiers in the designing stage of the Al Khalata pilot test.

Feasibility study on ASP flooding projects. According to Dean et al. [108], the development of ASP formulations and their implementation in the field/pilot units has two main objectives: 1) academic applications aiming at a better understanding of the mechanism, and 2) practical applications pursuing economic benefits through the production of incremental oil. Based on a number of publications that are describing any ASP technology implementation at a pilot scale, it is observed that the authors refrain from providing the economic performance of any given project. This is the main reason for the difficulty in determining the real purpose of ASP projects. Moreover, some projects were evaluated without considering capital and/or operating expenditures, i.e. only the benefit from incremental oil was estimated, and the project's profitability was

not adequately assessed. Such cases can misrepresent the understanding of the economic feasibility of ASP flooding, which is critical due to its complexity and use of expensive chemicals.

This section focuses on the economic evaluation of ASP flooding projects conducted on Daqing (China) and Mangala (India) oilfields. It is worth noting that the economics of the projects have been evaluated based only on the data presented in the scientific articles of Gao et al. [109] and Pandey et al. [106]. Both projects were successful, providing additive oil recovery. Nevertheless, the economics behind them were not properly assessed. Therefore, the main question to answer is: does the extra oil produced by ASP flooding pay for itself?

Gao et al. [109] presented an ASP flooding project, which involved 16 injection and 25 production wells. Injection of the main ASP slug started in 2014 and by 2019 the accumulated oil increment was 0.647 million barrels which refers to 7.89% of the incremental recovery. Considering the size of the pilot area and the number of wells involved, the complications of water treatment and production that are common in ASP projects, it can be assumed that the project does not achieve economic benefit. In evidence, the simplified feasibility study considering only the costs of chemicals as the main part of operational expenditures is presented in this section. The consumption of chemicals has been pre-compiled based on the given injected pore volumes and the slug formulations, and chemical prices have been taken as industry average prices. Thus, the following assumptions over prices were accepted (Table 4):

Chemical prices according to industry averages

Chemicals	USD/kg
Alkaline	0.65
Surfactant	7
Polymer	3.5

ASP project was held on the N3D block with an area of 0.49 km² and a pore volume of 1 798 200 m³, which is located on the East side of the Daqing oilfield. According to Guo et al. [15], the chemical formulations of ASP floods in China were analyzed. The authors presented data on 27 ASP flooding projects with slug concentrations. From the data, the average concentrations of each slug were identified and fitted to the injection volumes of the N3D block (Table 5). Combining all this available information and correct calculations makes it easy for us to imagine the costs of this project. It is estimated that around \$41 million was spent on chemicals only to provide such slug volumes (Table 6). The author states that the economic benefit of performed ASP project is \$32.35 million (calculated at \$50/bbl), which is about \$10 million more than the chemical cost. It is important to note that apart from the cost of chemicals, nothing else has been taken into account, i.e. the actual cost of the project could be times higher with capital and other operating costs caused by different challenges.

Assumed design of Daqing ASP flooding [15; 109]

5th year

	Total	
22.041	inicated	

6th year

Table 5

Table 4

Pre-Slug (polymer)		F	ASP Main Slug	A	ASP Vice Slug	Pos	st-Slug (polymer)	injected	
PV	Concentration, %	PV	Concentration, %	PV	Concentration, %	PV	Concentration, %	PV	
0,2	0.14	0.505	0.3%S + 1%A + + 0.18%P	0.21	0.1%S + 1.2%A + + 0.16%P	0.18	0.12	1.0924	
A similar approach was applied to evaluate an Indian ASP experience performed in the Mangala oilfield									

2<sup>nd</sup>-4<sup>th</sup> vears

1st year

A similar approach was applied to evaluate an Indian ASP experience performed in the Mangala oilfield in 2014 [106]. The critical reason for evaluating its economic efficiency is the involved well locations. According to the authors, the ASP pilot project was carried out on a 5-spot pattern block with 4 injection wells and 1 production well, and an area of 10 000 m<sup>2</sup>. The main reason to investigate this case is the well locations that lead to injected volume loss 3/4. It suggests that the crucial part of injected volume abandons outside of the well grid. Therefore, the economic effect is questionable, as the cost of chemicals for effective sweeping increases by a factor of 4.

CHEMISTRY Series. 2022

Table 6

### Cost of chemicals used in Daqing ASP pilot

Slug consequence	Chemi- cals	Injected weight, tonnes	Cost for chemicals, USD	Cost for chemicals over the pilot period, USD
Dec Class	A	0	0	
Pre-Slug	S	0	0	1 762 236
(polymer)	P	503.50	1 762 236	
	A	9 080.91	5 902 592	
ASP Main Slug	S	2 724.27	19 069 911	30 693 476
	P	1 634.56	5 720 973	
	A	4 479.68	2 911 789	
ASP Vice Slug	S	373.31	2 613 144	7 615 449
	P	597.29	2 090 515	
Doot Cluc	A	0	0	
Post-Slug	S	0	0	1 357 929
(polymer)	P	387.98	1 357 929	
Total				41 429 089

As reported by Pandey et al. [110] at the design stage of the ASP pilot, the thickness of the pilot formation is 70 m with a net-to-gross of 40 %. Considering the area of 10 000 m<sup>2</sup> and average porosity, the volume of pores is 70 000 m<sup>3</sup>. Later, after a technically successful pilot, the slug formulations were presented in 2016 (Table 7).

Table 8 presents chemical cost estimation for each stage of ASP flooding at Mangala. Since the incremental oil reached 23 000 bbl, which the authors describe, the project will not be appropriate for returning investments spent even if the oil cost is 90 \$/bbl. It should be noted that there was polymer flooding at the same pilot area for 3 years before the ASP flooding. The polymer slugs were graded, and the pilot performed well generating incremental oil, referring to 10-15% of STOIIP compared to waterflood [66]. Despite this fact, ASP flooding was technically justified, giving extra-incremental oil from the pilot area, but proved to be uneconomical.

Table 7

Chemical slug compositions prepared in Mangala ASP pilot [106]

ASP Main Slug			Polymer Drive-1		Polymer Drive-2	Chase Water Drive	
PV	Concentration, %	PV	Concentration, %	PV	Concentration, %	PV	Concentration, %
0.5	0.3%S+3%A+0.25%P	0.3	1.5%A+0.23%P	0.2	1%A+0.2%P	0.1	1%A

Table 8

Cost of chemicals used in Mangala ASP pilot

Slug	Chemicals	Injected weight, tonnes	Cost for chemicals, USD	Cost for chemicals over the pilot period, USD
consequence	<b>A</b>			over the phot period, USD
	A	1 050	682 500	
ASP Main Slug	S	105	735 000	1 638 000
	P	63	220 500	
	A	315	204 750	
Polymer Drive-1	S	0	0	373 800
	P	48.3	169 050	
	A	140	91 000	
Polymer Drive-2	S	0	0	189 000
	P	28	98 000	
Chase Water	A	70	45 500	
Drive	S	0	0	45 500
Dilve	P	0	0	
Total				2 246 300

ASP applicability studies on Kazakhstani fields. The previous section described the economic issues attributed to ASP flooding. Apart from this, the other critical property oil total acid number (TAN) for ASP applicability was studied. The high acidic constituents react with alkaline solutions to create in-situ surfactants [17]. Surfactants, for their part, obtain ultralow interfacial tension (IFT) between displacing agent and crude oil. Thus, several mechanisms are in place to enhance oil recovery. In the case of low TAN, alkalines may mitigate surfactant retention, which improves chemical consumption volumes.

In this regard, the TAN analysis of several Kazakhstan oilfields was carried out. The TAN analysis of the Mangistau (West Kazakhstan) oilfields, combined with actual ASP feasibility studies from other companies, argues that ASP is not a promising cEOR method for extending the life of brownfields (Table 9). According to Guo et al. [15], in 1987 the threshold value of the acid number for the effective reaction was considered 0.20 mg KOH/g, but then this number was reduced by several times, which can be noted in Table 9. Nevertheless, underestimating the importance of oil TAN, using highly reactive surfactants, is too risky because of production issues, such as scaling and hard-to-break emulsions. These problems, coupled with the expensive surfactant cost, only complicate and worsen the economics of projects.

Table 9

TAN analysis of Mangistau oilfields in comparison

Oilfields	Oil TAN, mg KOH/g	ASP flood conducted	Incremental RF, %	Complications
Bhagyam, India [12]	2.00	Yes	20	Emulsion, scaling, corrosion
Al Khalata, Oman [13]	0.78	Yes	_	Emulsion, scaling
Karazhanbas, Kazakhstan	0.251	No	_	_
Kalamkas, Kazakhstan	0.132	No	_	_
Uzen, Kazakhstan	0.048	No	_	_
West Salym, Russia [14]	0.040	Yes	16	Scaling
Daqing, China [15]	0.020	Yes	>20	Emulsion, scaling, repairment of surface equipment

#### Conclusions & Observations

The goal of this paper was to review important aspects and performances during polymer flooding. These aspects include reservoir conditions for effective implementation, polymer injection, and reservoir development parameters. The growing large-scale application polymer flooding demonstrates that it is the most feasible chemical EOR technology. In contrast, ASP/SP flood is not profitable and causes severe onsite problems. The primary novel finding from this review and analysis of field projects is to cast doubt on the economic feasibility of ASP flooding — especially in Kazakhstan. This work also provides a perspective on the TAN (total acid number) for Kazakhstan oifields, especially for applicability to ASP flooding. Many insights into applicability of polymer flooding were also noted. In particular, the fact that HPAM prices are actually lower now than they were 40 years ago has greatly aided the ability for polymer flooding to be applied on a large scale today. The development of horizontal wells has greatly enhanced polymer injectivity and allowed the upper limit of oil viscosity for polymer flooding to be increased from ~150 cp to over 3000 cp. Controlled injection above the formation parting pressure has also played a major role in this regard. Untill recently, commercially available EOR polymers were not sufficiently stable in reservoirs with temperatures exceeding ~70 °C. However, the recent availabity of an ATBS polymer has the potential to allow feasible polymer flooding in reservoirs at temperatures up to 120 °C. A major difference from waterflooding is that the dissolved oxygen level as close to zero as practical—certainly less than 200 parts per billion. Above 60 °C, dissolved oxygen levels must be much closer to zero. In theory, polymer flooding can be applied in formations with any water salinity. However, practical considerations favor using the least saline water that is available. Field experience, as well as laboratory and theory, consistently reveal that the polymer bank size should be as large as practical (typically ~1 pore volume). Once injection is switched from polymer back to water injection, water cuts will quickly rise to high values. The vast majority of polymer floods have been applied in moderate-to-high permeabilty reservoirs (>100 md). This fact is due first to the need for high polymer injectivity and second because high-MW polymers exhibit difficult in penetrating into less-permeability rock.

## Acknowledgments

The authors express their gratitude to LLP "KMG Engineering" for providing the opportunity to publish the results of this study. Thanks also to Serik Sagyndykov for greatly appreciated guidance and help.

#### References

- 1 Alvarado, V., Manrique, E. (2010). Enhanced Oil Recovery: Field Planning and Development Strategies (1st ed.). Gulf Professional Publishing.
  - 2 Sheng, J. (2010). Modern Chemical Enhanced Oil Recovery: Theory and Practice (1st ed.). Gulf Professional Publishing.
  - 3 Lake, L. W. (1989). Enhanced Oil Recovery. Englewood Cliffs, New Jersey: Prentice-Hall Inc.
- 4 Kirkpatrick, R., Flanders, W., DePauw, R. (1985). *Performance of the Twofreds CO<sub>2</sub> Injection Project. SPE Annual Technical Conference and Exhibition*, Las Vegas, Nevada, USA. SPE-14439-MS. https://doi.org/10.2118/14439-MS.
- 5 Pooladi-Darvish, M., Hong, H., Theys, S. O. P., Stocker, R., Bachu, S., Dashtgard, S. (2008). CO<sub>2</sub> Injection for Enhanced Gas Recovery and Geological Storage of CO<sub>2</sub> in the Long Coulee Glauconite F Pool, Alberta. *SPE Annual Technical Conference and Exhibition*, Denver, Colorado, USA. SPE-115789-MS. https://doi.org/10.2118/115789-MS.
- 6 Abou-Sayed, A. S., Zaki, K. S., Sarfare, M. D. (2005). An Assessment of Engineering, Economical and Environmental Drivers of Sour Gas Management by Injection. *SPE International Improved Oil Recovery Conference in Asia Pacific*, Kuala Lumpur, Malaysia. SPE-97628-MS. https://doi.org/10.2118/97628-MS.
- 7 Wilson, A. (2015). Tengiz Field Sector Model for IOR/EOR Process Evaluation. *Journal of Petroleum Technology* 67(01): 81–83. SPE-0115-0081-JPT. https://doi.org/10.2118/0115-0081-jpt.
- 8 Hao, H., Hou, J., Zhao, F., Huang, H., Wang, Z., Liu, H. (2019). Feasibility Study of Gas-EOR Using  $CO_2$  and  $N_2$  Mixture in a Heavy Oil Reservoir: Experiments and Pilot Test. *Carbon Management Technology Conference*, Houston, Texas, USA. CMTC-552521-MS. https://doi.org/10.7122/cmtc-552521-MS.
- 9 Wassmuth, F., Green, K., Arnold, W., Cameron, N. (2009). Polymer Flood Application to Improve Heavy Oil Recovery at East Bodo. *Journal of Canadian Petroleum Technology* 48(02): 55–61. PETSOC-09-02-55. https://doi.org/10.2118/09-02-55.
- 10 Delamaide, E., Bazin, B., Rousseau, D., Degre, G. (2014a). Chemical EOR for Heavy Oil: The Canadian Experience. SPE EOR Conference at Oil and Gas West Asia, Muscat, Oman. SPE-169715-MS. https://doi.org/10.2118/169715-MS.
- 11 Delamaide, E., Zaitoun, A., Renard, G., Tabary, R. (2014b). Pelican Lake Field: First Successful Application of Polymer Flooding In a Heavy-Oil Reservoir. *SPE Reservoir Evaluation & Engineering 17*(03): 340–354. SPE-165234-PA. https://doi.org/10.2118/165234-PA.
- 12 Jain, S., Prasad, D., Pandey, A., Koduru, N., Raj, R. (2020). Bhagyam ASP Pilot: Successful Formulation Development to Pilot Design and Planning. SPE Improved Oil Recovery Conference, Virtual. SPE-200408-MS. https://doi.org/10.2118/200408-MS.
- 13 Finol, J., Al-Harthy, S., Jaspers, H., Batrani, A., Al-Hadhrami, H., van Wunnik, J., Stoll, M., Faber, R., de Kruijf, A. (2012). Alkali-Surfactant-Polymer Flooding Pilot Test in Southern Oman. *SPE EOR Conference at Oil and Gas West Asia*, Muscat, Oman. SPE-155403-MS. https://doi.org/10.2118/155403-MS.
- 14 Volokitin, Y., Shuster, M., Karpan, V., Mikhaylenko, E., Koltsov, I., Rakitin, A., Tkachev, I., Salym, M. P. (2017). West Salym ASP Pilot: Surveillance Results and Operational Challenges. *SPE Russian Petroleum Technology Conference*, Moscow, Russia. SPE-187838-MS. https://doi.org/10.2118/187838-MS.
- 15 Guo, H., Li, Y., Li, Y., Kong, D., Li, B., Wang, F. (2017). Lessons Learned From ASP Flooding Tests in China. *SPE Reservoir Characterisation and Simulation Conference and Exhibition*, Abu Dhabi, UAE. SPE-186036-MS. https://doi.org/10.2118/186036-MS.
  - 16 Sorbie, K. S. (1991). Polymer-Improved Oil Recovery (1991st ed.). Springer.
  - 17 Willhite, P., Green, D. (2020). Enhanced Oil Recovery, Second Edition. Society of Petroleum Engineers.
- 18 Ryles, R. G. (1988). Chemical Stability Limits of Water-Soluble Polymers Used in Oil Recovery Processes. *SPE Reservoir Engineering* 3(01): 23–34. SPE-13585-PA. https://doi.org/10.2118/13585-PA.
- 19 Moradi-Araghi, A., Doe, P. H. (1987). Hydrolysis and Precipitation of Polyacrylamides in Hard Brines at Elevated Temperatures. *SPE Reservoir Engineering* 2(02): 189–198. SPE-13033-PA. https://doi.org/10.2118/13033-PA.
- 20 Levitt, D., Pope, G. A. (2008). Selection and Screening of Polymers for Enhanced-Oil Recovery. SPE Symposium on Improved Oil Recovery, Tulsa, Oklahoma, USA. SPE-113845-MS. https://doi.org/10.2118/113845-MS.
- 21 Diab, W. N., Al-Shalabi, E. W. (2019). Recent Developments in Polymer Flooding for Carbonate Reservoirs under Harsh Conditions. *Offshore Technology Conference Brasil*, Rio de Janeiro, Brazil. OTC-29739-MS. https://doi.org/10.4043/29739-MS.
- 22 Gaillard, N., Giovannetti, B., Leblanc, T., Thomas, A., Braun, O., Favero, C. (2015). Selection of Customized Polymers to Enhance Oil Recovery from High Temperature Reservoirs. *SPE Latin American and Caribbean Petroleum Engineering Conference*, Quito, Ecuador. SPE-177073-MS. https://doi.org/10.2118/177073-MS.
- 23 Seright, R.S., Wavrik, K.E., Zhang, G., AlSofi, A.M. (2021). Stability and Behavior in Carbonate Cores for New EOR Polymers at Elevated Temperatures in Hard Saline Brines. *SPE Reservoir Evaluation & Engineering* 24(1): 1-18. SPE-200324-PA. https://doi:10.2118/200324-PA.

- 24 Sagyndikov, M., Mukhambetov, B., Orynbasar, Y., Nurbulatov, A., Aidarbayev, S. (2018). Evaluation of Polymer Flooding Efficiency at Brownfield Development Stage of Giant Kalamkas Oilfield, Western Kazakhstan. SPE Annual Caspian Technical Conference and Exhibition, Astana, Kazakhstan. SPE-192555-MS. https://doi.org/10.2118/192555-MS.
- 25 Ispanbetov, T. (2019). *Polymer flooding in Zaburunje and Moldabek fields*, Kazakhstan. Proceedings of the International scientific conference "Modern oil production methods for unconventional reservoirs", Atyrau, Kazakhstan (in Russian).
- 26 Sagyndikov, M., Salimgarayev, I., Ogay, E., Seright, R.S., Kudaibergenov, S. (2022a). Assessing polyacrylamide solution chemical stability during a polymer flood in the Kalamkas field, Western Kazakhstan. Bulletin *of the Karaganda University Chemistry Series* 105(1). https://doi.org/10.31489/2022Ch1/99-112.
- 27 Sagyndikov, M., Seright, R., Kudaibergenov, S., Ogay, E. (2022b). Field Demonstration of the Impact of Fractures on Hydrolyzed Polyacrylamide Injectivity, Propagation, and Degradation. *SPE Journal* 27(02): 999–1016. SPE-208611-PA. https://doi.org/10.2118/208611-PA.
- 28 Sagyndikov, M., Seright, R., Tuyakov, N. (2022c). An Unconventional Approach to Model a Polymer Flood in the Kalamkas Oilfield. *SPE Improved Oil Recovery Conference*, Virtual. SPE-209355-MS. https://doi.org/10.2118/209355-MS.
- 29 Chauveteau, G., Kohler, N. (1974). Polymer Flooding: The Essential Elements for Laboratory Evaluation. *SPE Improved Oil Recovery Symposium*, Tulsa, Oklahoma. SPE-4745-MS. https://doi.org/10.2118/4745-MS.
- 30 Wang, D., Dong, H., Lv, C., Fu, X., Nie, J. (2009). Review of Practical Experience by Polymer Flooding at Daqing. SPE Reservoir Evaluation & Engineering 12(03): 470–476. SPE-114342-PA. https://doi.org/10.2118/114342-PA.
- 31 Telkov, V. (2016). A new vision of polymer flooding as method of high-viscous oil displacement. *International scientific conference "Geopetrol 2016"*, Krakow, Poland.
- 32 Wang, D., Seright, R. S., Shao, Z., Wang, J. (2008). Key Aspects of Project Design for Polymer Flooding at the Daqing Oilfield. *SPE Reservoir Evaluation & Engineering 11*(06): 1117–1124. SPE-109682-PA. https://doi.org/10.2118/109682-PA.
- 33 Seright, R.S. (2017). How Much Polymer Should Be Injected During a Polymer Flood? Review of Previous and Current Practices. *SPE Journal* 22(01): 1–18. SPE-179543-PA. https://doi.org/10.2118/179543-PA.
- 34 Thakuria, C., Al-Amri, M. S., Al-Saqri, K. A., Jaspers, H. F., Al-Hashmi, K. H., Zuhaimi, K. (2013). Performance Review of Polymer Flooding in a Major Brown Oil Field of Sultanate of Oman. *SPE Enhanced Oil Recovery Conference*, Kuala Lumpur, Malaysia. SPE-165262-MS. https://doi.org/10.2118/165262-MS.
- 35 Guntupalli, S., Kechichian, J., Al-Yaarubi, A., Al-Amri, A., Al-Amri, M., Al-Hinai, G., Al-Shuaili, K., Svec, Y., al Habsi, Y. (2018). A Successful ASP Sweep Evaluation in a Field Pilot. *SPE EOR Conference at Oil and Gas West Asia*, Muscat, Oman. SPE-190462-MS. https://doi.org/10.2118/190462-MS.
- 36 Choudhuri, B., Thakuria, C., Belushi, A. A., Nurzaman, Z., Hashmi, K. A., Batycky, R. (2015). Optimization of a Large Polymer Flood With Full-Field Streamline Simulation. *SPE Reservoir Evaluation & Engineering 18*(03): 318–328. SPE-169746-PA. https://doi.org/10.2118/169746-PA.
- 37 Ning, S., Barnes, J., Edwards, R., Dunford, K., Eastham, K., Dandekar, A., Zhang, Y., Cercone, D., Ciferno, J. (2019). First Ever Polymer Flood Field Pilot to Enhance the Recovery of Heavy Oils on Alaska's North Slope—Polymer Injection Performance. SPE/AAPG/SEG Unconventional Resources Technology Conference, Denver, Colorado, USA. URTEC-2019-643-MS. https://doi.org/10.15530/urtec-2019-643.
- 38 Dandekar, A., Bai, B., Barnes, J., Cercone, D., Ciferno, J., Ning, S., Seright, R., Sheets, B., Wang, D., Zhang, Y. (2019). First Ever Polymer Flood Field Pilot A Game Changer to Enhance the Recovery of Heavy Oils on Alaska's North Slope. *SPE Western Regional Meeting*, San Jose, California, USA. SPE-195257-MS. https://doi.org/10.2118/195257-MS.
- 39 Zhao, Y., Yin, S., Seright, R. S., Ning, S., Zhang, Y., Bai, B. (2020). Performance of Low Salinity Polymer Flood in Enhancing Heavy Oil Recovery on the Alaska North Slope. *SPE/AAPG/SEG Unconventional Resources Technology Conference*, Virtual. URTEC-2020-1082-MS. https://doi.org/10.15530/urtec-2020-1082.
- 40 Poulsen, A., Shook, G. M., Jackson, A., Ruby, N., Charvin, K., Dwarakanath, V., Thach, S., Ellis, M. (2018). Results of the UK Captain Field Interwell EOR Pilot. *SPE Improved Oil Recovery Conference*, Tulsa, Oklahoma, USA. SPE-190175-MS. https://doi.org/10.2118/190175-MS.
- 41 Jones, C., Ross, M., Getliff, J., Fuller, M., Hiscox, I., Mandracchia, F. (2015). Captain Field Injector Performance, Historical Perspective and Recent Improvements. *SPE European Formation Damage Conference and Exhibition*, Budapest, Hungary. SPE-174183-MS. https://doi.org/10.2118/174183-MS.
- 42 Jackson, A. C., Dean, R. M., Lyon, J., Dwarakanath, V., Alexis, D., Poulsen, A., Espinosa, D. (2019). Surfactant Stimulation Results in Captain Field to Improve Polymer Injectivity for EOR. *SPE Offshore Europe Conference and Exhibition*, Aberdeen, UK. SPE-195747-MS. https://doi.org/10.2118/195747-MS.
- 43 Morel, D. C., Jouenne, S., VERT, M., Nahas, E. (2008). Polymer Injection in Deep Offshore Field: The Dalia Angola Case. *SPE Annual Technical Conference and Exhibition*, Denver, Colorado, USA. SPE-116672-MS. https://doi.org/10.2118/116672-MS.
- 44 Morel, D. C., Vert, M., Jouenne, S., Gauchet, R., Bouger, Y. (2012). First Polymer Injection in Deep Offshore Field Angola: Recent Advances in the Dalia/Camelia Field Case. *Oil and Gas Facilities* 1(02): 43–52. SPE-135735-PA. https://doi.org/10.2118/135735-PA.
- 45 Demin, W., Gang, W., Huifen, X. (2011). Large Scale High Viscous-Elastic Fluid Flooding in the Field Achieves High Recoveries. SPE Enhanced Oil Recovery Conference, Kuala Lumpur, Malaysia. SPE-144294-MS. https://doi.org/10.2118/144294-MS.
- 46 Gao, C. H. (2014). Experiences of Polymer Flooding Projects at Shengli Oilfield. *SPE EOR Conference at Oil and Gas West Asia*, Muscat, Oman. SPE-169652-MS. https://doi.org/10.2118/169652-MS.

- 47 He, J., Song, Z., Qiu, L., Xie, F., Tan, Z., Yue, Q., Li, X. (1998). High Temperature Polymer Flooding in Thick Reservoir in ShuangHe Oilfield. *SPE International Oil and Gas Conference and Exhibition in China*, Beijing, China. SPE-50933-MS. https://doi.org/10.2118/50933-MS.
- 48 Guo, Y., Zhang, J., Liu, Y., Liu, G., Xue, X., Luo, P., Ye, Z., Zhang, X., Liang, Y. (2020). Successful Scale Application of Associative Polymer *Flooding for Offshore Heavy Oilfield in Bohai Bay of China*. SPE/IATMI Asia Pacific Oil & Gas Conference and Exhibition, Bali, Indonesia. SPE-196467-MS. https://doi.org/10.2118/196467-MS.
- 49 Delamaide, E., Soe Let, K. M., Bhoendie, K., Jong-A-Pin, S., Paidin, W. R. (2016). Results of a Polymer Flooding Pilot in the Tambaredjo Heavy Oil Field, Suriname. *SPE Canada Heavy Oil Technical Conference*, Calgary, Alberta, Canada. SPE-180739-MS. https://doi.org/10.2118/180739-MS.
- 50 Ilyasov, I., Gudz, A., Podkorytov, A., Komarov, V., Glushchenko, N. (2020). Results of the First Polymer Flooding Pilot at East-Messoyakhskoe Oil Field. *SPE Russian Petroleum Technology Conference*, Virtual. SPE-201822-MS. https://doi.org/10.2118/201822-MS.
- 51 Clemens, T., Deckers, M., Kornberger, M., Gumpenberger, T., Zechner, M. (2013). Polymer Solution Injection Near Wellbore Dynamics and Displacement Efficiency, Pilot Test Results, Matzen Field, Austria. *EAGE Annual Conference & Exhibition incorporating SPE Europec*, London, UK. SPE-164904-MS. https://doi.org/10.2118/164904-MS.
- 52 Lüftenegger, M., Kadnar, R., Puls, C., Clemens, T. (2015). Operational Challenges and Monitoring of a Polymer Pilot, Matzen Field, Austria. *EUROPEC 2015*, Madrid, Spain. SPE-174350-MS. https://doi.org/10.2118/174350-MS.
- 53 Chiotoroiu, M. M., Peisker, J., Clemens, T., Thiele, M. R. (2017). Forecasting Incremental Oil Production of a Polymer-Pilot Extension in the Matzen Field Including Quantitative Uncertainty Assessment. *SPE Reservoir Evaluation & Engineering* 20(04): 0894–0905. SPE-179546-PA. https://doi.org/10.2118/179546-PA.
- 54 Melo, M. A., Lins, A. G., Silva, I. P. (2017). Lessons Learned From Polymer Flooding Pilots in Brazil. *SPE Latin America and Caribbean Mature Fields Symposium*, Salvador, Bahia, Brazil. SPE-184941-MS. https://doi.org/10.2118/184941-MS.
- 55 Melo, M. A., Holleben, C. R., Silva, I. G., de Barros Correia, A., Silva, G. A., Rosa, A. J., Lins, A. G., & de Lima, J. C. (2005). Evaluation of Polymer-Injection Projects in Brazil. *SPE Latin American and Caribbean Petroleum Engineering Conference*, Rio de Janeiro, Brazil. SPE-94898-MS. https://doi.org/10.2118/94898-MS.
- 56 Buciak, J., Fondevila Sancet, G., del Pozo, L. (2014). Polymer-Flooding-Pilot Learning Curve: Five-Plus Years' Experience To Reduce Cost per Incremental Barrel of Oil. *SPE Reservoir Evaluation & Engineering 18*(01): 11–19. SPE-166255-PA. https://doi.org/10.2118/166255-PA.
- 57 Pozo, L. D., Daparo, W. D., Fernandez, G., Carbonetti, J. (2018). Implementing a Field Pilot Project for Selective Polymer Injection in Different Reservoirs. *SPE Improved Oil Recovery Conference*, Tulsa, Oklahoma, USA. SPE-190205-MS. https://doi.org/10.2118/190205-MS.
- 58 Hryc, A., Hochenfellner, F., Best, R. O., Maler, S., Freedman, P. (2018). Development of a Field Scale Polymer Project in Argentina. SPE Improved Oil Recovery Conference, Tulsa, Oklahoma, USA. SPE-190326-MS. https://doi.org/10.2118/190326-MS.
- 59 Hryc, A., Hochenfellner, F., Best, R. O., Maler, S., Puliti, R. (2016). Evaluation of a Polymer Injection Pilot in Argentina. SPE Latin America and Caribbean Heavy and Extra Heavy Oil Conference, Lima, Peru. SPE-181210-MS. https://doi.org/10.2118/181210-MS.
- 60 Ogezi, O., Strobel, J., Egbuniwe, D., Leonhardt, B. (2014). Operational Aspects of a Biopolymer Flood in a Mature Oilfield. *SPE Improved Oil Recovery Symposium*, Tulsa, Oklahoma, USA. SPE-169158-MS. https://doi.org/10.2118/169158-MS.
- 61 Watson, A., Trahan, G. A., Sorensen, W. (2014). An Interim Case Study of an Alkaline-Surfactant-Polymer Flood in the Mooney Field, Alberta, Canada. *SPE Improved Oil Recovery Symposium*, Tulsa, Oklahoma, USA. SPE-169154-MS. https://doi.org/10.2118/169154-MS.
- 62 Saboorian-Jooybari, H., Dejam, M., Chen, Z. (2015). Half-Century of Heavy Oil Polymer Flooding from Laboratory Core Floods to Pilot Tests and Field Applications. *SPE Canada Heavy Oil Technical Conference*, Calgary, Alberta, Canada. SPE-174402-MS. https://doi.org/10.2118/174402-MS.
- 63 Liu, J. Z., Adegbesan, K., Bai, J. J. (2012). Suffield Area, Alberta, Canada Caen Polymer Flood Pilot Project. SPE Heavy Oil Conference Canada, Calgary, Alberta, Canada. SPE-157796-MS. https://doi.org/10.2118/157796-MS.
- 64 Irvine, R., Davidson, J., Edwards, S., Kingsbury, J., Hui-June, P., Tardiff, C. (2012). Case Study of Polymer Flood Pilot in a Low Permeability Mannville Sand of the Western Canadian Sedimentary Basin Using Produced Water for Blending. *SPE Improved Oil Recovery Symposium*, Tulsa, Oklahoma, USA. SPE-154050-MS. https://doi.org/10.2118/154050-MS.
- 65 Delaplace, P., Delamaide, E., Roggero, F., Renard, G. (2013). History Matching of a Successful Polymer Flood Pilot in the Pelican Lake Heavy Oil Field, Canada. *SPE Annual Technical Conference and Exhibition*, New Orleans, Louisiana, USA. SPE-166256-MS. https://doi.org/10.2118/166256-MS.
- 66 Prasad, D., Pandey, A., Kumar, M. S., Koduru, N. (2014). Pilot to Full-Field Polymer Application in One of the Largest Onshore Field in India. *SPE Improved Oil Recovery Symposium*, Tulsa, Oklahoma, USA. SPE-169146-MS. https://doi.org/10.2118/169146-MS.
- 67 Kumar, M. S., Pandey, A., Jha, M. K. (2012). Polymer Injectivity Test in Mangala Field A Significant Step towards Field Wide Implementation. SPE Oil and Gas India Conference and Exhibition, Mumbai, India. SPE-155162-MS. https://doi.org/10.2118/155162-MS.
- 68 Kumar, P., Raj, R., Koduru, N., Kumar, S., Pandey, A. (2016). Field Implementation of Mangala Polymer Flood: Initial Challenges, Mitigation and Management. *SPE EOR Conference at Oil and Gas West Asia*, Muscat, Oman. SPE-179820-MS. https://doi.org/10.2118/179820-MS.

- 69 Baloch, S., Leon, J., Masalmeh, S., Chappell, D., Brodie, J., Romero, C., al Mazrouei, S., al Tenaiji, A., al Balooshi, M., Igogo, A., Azam, M., Maheshwar, Y., Dupuis, G. (2021). Expanding Polymer Injectivity Tests on a Second Giant Carbonate UAE Oil Reservoir at High Salinity & High Temperature Conditions. *Abu Dhabi International Petroleum Exhibition & Conference*, Abu Dhabi, UAE. SPE-207498-MS. https://doi.org/10.2118/207498-MS.
- 70 Gaillard, N., Giovannetti, B., Favero, C. (2010). Improved Oil Recovery using Thermally and Chemically Protected Compositions Based on co- and ter-polymers Containing Acrylamide. *SPE Improved Oil Recovery Symposium*, Tulsa, Oklahoma, USA. SPE-129756-MS. https://doi.org/10.2118/129756-MS.
- 71 Vermolen, E. C., van Haasterecht, M. J., Masalmeh, S. K., Faber, M. J., Boersma, D. M., Gruenenfelder, M. (2011). Pushing the Envelope for Polymer Flooding Towards High-temperature and High-salinity Reservoirs with Polyacrylamide Based Terpolymers. *SPE Middle East Oil and Gas Show and Conference*, Manama, Bahrain. SPE-141497-MS. https://doi.org/10.2118/141497-MS.
- 72 Rodriguez, L., Antignard, S., Giovannetti, B., Dupuis, G., Gaillard, N., Jouenne, S., Bourdarot, G., Morel, D., Zaitoun, A., Grassl, B. (2018). A New Thermally Stable Synthetic Polymer for Harsh Conditions of Middle East Reservoirs: Part II. NMR and Size Exclusion Chromatography to Assess Chemical and Structural Changes During Thermal Stability Tests. *SPE Improved Oil Recovery Conference*, Tulsa, Oklahoma, USA. SPE-190200-MS. https://doi.org/10.2118/190200-MS.
  - 73 Moore, J. K. (1969). Reservoir Barrier and Polymer Waterflood: Northeast Hallsville Crane Unit, J. Pet. Tech.: 1130-1136.
- 74 Szabo, M. (1975). Laboratory Investigations of Factors Influencing Polymer Flood Performance. *Society of Petroleum Engineers Journal* 15(04): 338–346. SPE-4669-PA. https://doi.org/10.2118/4669-PA.
  - 75 Jeanes, A., Pittsley, J. E. and Senti, F. R. (1961) J. Appl. Polym. Sci., 5: 519-526.
- 76 Lipton, D. (1974). Improved Injectability of Biopolymer Solutions. Fall Meeting of the Society of Petroleum Engineers of AIME, Houston, Texas. SPE-5099-MS. https://doi.org/10.2118/5099-MS.
- 77 Dominguez, J., Willhite, G. (1977). Retention and Flow Characteristics of Polymer Solutions in Porous Media. *Society of Petroleum Engineers Journal* 17(02): 111–121. SPE-5835-PA. https://doi.org/10.2118/5835-PA.
- 78 Yang, F., Wang, D., Yang, X., Sui, X., Chen, Q., Zhang, L. (2004). High Concentration Polymer Flooding is Successful. SPE Asia Pacific Oil and Gas Conference and Exhibition, Perth, Australia. SPE-88454-MS. https://doi.org/10.2118/88454-MS.
- 79 Clarke, A., Howe, A. M., Mitchell, J., Staniland, J., Hawkes, L. A. (2015). How Viscoelastic Polymer Flooding Enhances Displacement Efficiency. *SPE Asia Pacific Enhanced Oil Recovery Conference*, Kuala Lumpur, Malaysia. SPE-174654-MS. https://doi.org/10.2118/174654-MS.
- 80 Alagic, E., Dopffel, N., Bødtker, G., Hovland, B., Mukherjee, S., Kumar, P., Dillen, M. (2020). Biodegradation Mitigation and Protection Strategies for the Biopolymer Schizophyllan. *SPE Europec*, Virtual. SPE-200562-MS. https://doi.org/10.2118/200562-MS.
- 81 Elhossary, D. A., Sebastian, A., Alameri, W., Al-Shalabi, E. W. (2021). Bulk Rheology and Injectivity Assessments of Potential Biopolymer and Synthetic Polymer for Applications in Carbonates Under Harsh Conditions. *Abu Dhabi International Petroleum Exhibition & Conference*, Abu Dhabi, UAE. SPE-208105-MS. https://doi.org/10.2118/208105-MS.
- 82 Al-Murayri, M. T., Kamal, D. S., Garcia, J. G., Al-Tameemi, N., Driver, J., Hernandez, R., Fortenberry, R., Britton, C. (2018). Stability of Biopolymer and Partially Hydrolyzed Polyacrylamide in Presence of H<sub>2</sub>S and Oxygen. *SPE Annual Technical Conference and Exhibition*, Dallas, Texas, USA. SPE-191581-MS. https://doi.org/10.2118/191581-MS.
- 83 Seright, R. S., Skjevrak, I. (2015). Effect of Dissolved Iron and Oxygen on Stability of Hydrolyzed Polyacrylamide Polymers. SPE Journal 20(03): 433–441. SPE-169030-PA. https://doi.org/10.2118/169030-PA.
- 84 Abbas, S., Sanders, A. W., Donovan, J. C. (2013). Applicability of Hydroxyethylcellulose Polymers for Chemical EOR. *SPE Enhanced Oil Recovery Conference*, Kuala Lumpur, Malaysia. SPE-165311-MS. https://doi.org/10.2118/165311-MS.
- 85 Seright, R. S., Seheult, M., Talashek, T. (2009). Injectivity Characteristics of EOR Polymers. *SPE Reservoir Evaluation & Engineering 12*(05): 783–792. SPE-115142-PA. https://doi.org/10.2118/115142-PA.
- 86 Wang, Z., Zhang, J., Jiang, Y. (1988). Evaluation Of Polymer Flooding In Daqing Oil Field And Analysis Of Its Favourable Conditions. *International Meeting on Petroleum Engineering*, Tianjin, China. SPE-17848-MS. https://doi.org/10.2118/17848-MS.
- 87 Manichand, R. N., Moe Soe Let, K. P., Gil, L., Quillien, B., Seright, R. S. (2013). Effective Propagation of HPAM Solutions Through the Tambaredjo Reservoir During a Polymer Flood. *SPE International Symposium on Oilfield Chemistry*, The Woodlands, Texas, USA. SPE-164121-MS. https://doi.org/10.2118/164121-MS.
- 88 Zhao, Y., Yin, S.Z., Seright, R.S., Ning, S., Zhang, Y., Bai, B.J. (2020). Enhancing Heavy-Oil-Recovery Efficiency by Combining Low-Salinity-Water and Polymer Flooding. SPE J. 26 (3): 1535-1551. SPE-204220-PA. https://doi.org/10.2118/204220-PA.
- 89 Jouenne, S., Klimenko, A., Levitt, D. (2016). Polymer Flooding: Establishing Specifications for Dissolved Oxygen and Iron in Injection Water. SPE J. 22(2): 438-446. SPE-179614-PA. https://doi.org/10.2118/179614-PA.
- 90 Ma, Y., McClure, M. W. (2016). The Effect of Polymer Rheology and Induced Fracturing on Injectivity and Pressure-Transient Behavior. SPE Reservoir Evaluation & Engineering 20(02): 394–402. SPE-184389-PA. https://doi.org/10.2118/184389-PA.
- 91 Khodaverdian, M. F., Sorop, T., Postif, S. J., van den Hoek, P. J. (2009). Polymer Flooding in Unconsolidated Sand Formations: Fracturing and Geomechanical Considerations. *EUROPEC/EAGE Conference and Exhibition*, Amsterdam, The Netherlands. SPE-121840-MS. https://doi.org/10.2118/121840-MS.

- 92 van den Hoek, P. J., Al-Masfry, R. A., Zwarts, D., Jansen, J. D., Hustedt, B., van Schijndel, L. (2009). Optimizing Recovery for Waterflooding Under Dynamic Induced Fracturing Conditions. *SPE Reservoir Evaluation & Engineering* 12(05): 671–682. SPE-110379-PA. https://doi.org/10.2118/110379-PA.
- 93 van den Hoek, P. J., Mahani, H., Sorop, T. G., Brooks, A. D., Zwaan, M., Sen, S., Shuaili, K., Saadi, F. (2012). Application of Injection Fall-Off Analysis in Polymer flooding. *SPE Europec/EAGE Annual Conference*, Copenhagen, Denmark. SPE-154376-MS. https://doi.org/10.2118/154376-MS.
- 94 Thomas, A., Giddins, M., Wilton, R. (2019). Why is it so Difficult to Predict Polymer Injectivity in Chemical Oil Recovery Processes? *IOR 2019 20th European Symposium on Improved Oil Recovery*. https://doi.org/10.3997/2214-4609.201900114.
- 95 Sorbie, K., Seright, R. (1992). Gel Placement in Heterogeneous Systems With Crossflow. SPE/DOE Enhanced Oil Recovery Symposium, Tulsa, Oklahoma. SPE-24192-MS. https://doi.org/10.2118/24192-MS.
- 96 Sheng, J. J., Leonhardt, B., Azri, N. (2015). Status of Polymer-Flooding Technology. *Journal of Canadian Petroleum Technology* 54(02): 116–126. SPE-174541-PA. https://doi.org/10.2118/174541-PA.
- 97 Taber, J., Martin, F., and Seright, R. 1997. EOR Screening Criteria Revisited Part 1: Introduction to Screening Criteria and Enhanced Recovery Field Projects. SPE Res Eng 12(3): 189-198. SPE-35385-PA. https://doi.org/10.2118/35385-PA.
- 98 Seright, R. S., Campbell, A. R., Mozley, P. S., Han, P. (2010). Stability of Partially Hydrolyzed Polyacrylamides at Elevated Temperatures in the Absence of Divalent Cations. *SPE Journal* 15(02): 341–348. https://doi.org/10.2118/121460-PA.
- 99 Clark, S. R., Pitts, M. J., Smith, S. M. (1993). Design and Application of an Alkaline-Surfactant-Polymer Recovery System for the West Kiehl Field. *SPE Advanced Technology Series 1*(01): 172–179. SPE-17538-PA. https://doi.org/10.2118/17538-PA.
- 100 Wang, Z., Pang, R., Le, X., Peng, Z., Hu, Z., Wang, X. (2013). Survey on injection–production status and optimized surface process of ASP flooding in industrial pilot area. *Journal of Petroleum Science and Engineering 111*: 178–183. https://doi.org/10.1016/j.petrol.2013.09.010.
- 101 Aitkulov, A., Dao, E., Mohanty, K. K. (2018). ASP Flood After a Polymer Flood vs. ASP Flood After a Water Flood. SPE Improved Oil Recovery Conference, Tulsa, Oklahoma, USA. SPE-190271-MS. https://doi.org/10.2118/190271-MS.
- 102 Healy, R., Reed, R., Stenmark, D. (1976). Multiphase Microemulsion SysteMS. *Society of Petroleum Engineers Journal* 16(03): 147–160. SPE-5565-PA. https://doi.org/10.2118/5565-PA.
- 103 Nelson, R., Pope, G. (1978). Phase Relationships in Chemical Flooding. *Society of Petroleum Engineers Journal* 18(05): 325–338. SPE-6773-PA. https://doi.org/10.2118/6773-PA.
  - 104 Windsor, P. A. (1954). Solvent Properties of Amphiphillic Compounds. London: Butterworth Scientific Publication
- 105 He, L., Gang, C., Guochen, S. (2007). Technical Breakthrough in PCPs' Scaling Issue of ASP Flooding in Daqing Oilfield. SPE Annual Technical Conference and Exhibition, Anaheim, California, USA. SPE-109165-MS. https://doi.org/10.2118/109165-MS.
- 106 Pandey, A., Koduru, N., Stanley, M., Pope, G. A., Weerasooriya, U. P. (2016). Results of ASP Pilot in Mangala Field: A Success Story. SPE Improved Oil Recovery Conference, Tulsa, Oklahoma, USA. SPE-179700-MS. https://doi.org/10.2118/179700-MS
- 107 Jiecheng, C., Wanfu, Z., Qingguo, W., Gang, C., Wenguang, B., Changming, Z., Meie, L. (2014). Technical Breakthrough in Production Engineering Ensures Economic Development of ASP Flooding in Daqing Oilfield. *SPE Asia Pacific Oil & Gas Conference and Exhibition*, Adelaide, Australia. SPE-171506-MS. https://doi.org/10.2118/171506-MS.
- 108 Dean, E., Pitts, M., Wyatt, K., James, D., Mills, K., Al-Murayri, M., Al-Kharji, A. (2020). Practical Chemical Formulation Design Time to Break Away from Micellar Polymer Floods, Again. *SPE Improved Oil Recovery Conference*, Virtual. SPE-200385-MS. https://doi.org/10.2118/200385-MS.
- 109 Gao, S., He, Y., Zhu, Y., Han, P., Peng, S., Liu, X. (2020). Associated Polymer ASP Flooding Scheme Optimization Design and Field Test after Polymer Flooding in Daqing Oilfield. *SPE Improved Oil Recovery Conference*, Virtual. SPE-200443-MS. https://doi.org/10.2118/200443-MS.
- 110 Pandey, A., Beliveau, D., Corbishley, D. W., Suresh Kumar, M. (2008). Design of an ASP Pilot for the Mangala Field: Laboratory Evaluations and Simulation Studies. *SPE Indian Oil and Gas Technical Conference and Exhibition*, Mumbai, India. SPE-113131-MS. https://doi.org/10.2118/113131-MS.

# М.С. Сагындиков, Р.М. Кушеков, Р.С. Серайт

# ASP суландырумен салыстырғандағы полимерлерлі суландыруының маңызды аспектілері мен нәтижелерін шолу

Полимерлі суландыру — бұл перспективті және тиімді химиялық мұнай алу ұлғайтуының әдісі. Полимерлі суландыру, тиімсіз және кен орнында күрделі проблемаларды тудыратын (қақтану, жөңдеу аралық уақытының қысқаруы, ұңғыманың қабылдау проблемалары, бұзылуы қиын эмульсиялар) сілті/беттік белсенді зат/полимерлі (ASP) суландырудан әсіресе тиімді болып табылады. Соңғы әдебиетте 30-ға жуық полимерлі суландыру жобалары туралы айтылады. Олардың көпшілігі техникалық жетістіктер туралы хабарлайды. Полимерлі суландыру ~60 жыл бойы қолданылғанымен,

оны жақсарту үшін әлі де қосымша зерттеулер қажет. Бұл мақалада Қаламқас кен орнының тәжірибесімен біріктірілген соңғы жобаларды шолу негізінде полимерлік суландырудың маңызды аспектілері мен сипаттамалары берілген. Әдебиеттердің кең шолуында температура, қабат суының тұздылығы, су көзін таңдау, мұнай қасиеттері, қабат типі және өткізгіштігі тұрғысынан қолдану диапазоны қарастырылады. Су көзін таңдау пилоттық/өндірістік жобаны әзірлеу кезінде маңызды рөл атқарады және ең маңызды техникалық және экономикалық шешімдердің бірі болып табылады. Полимер қойыртпағының дизайны, әсіресе мұнай және полимердің тұтқырлықтарының арақатынасы бірден әлдеқайда аз болатын тұтқырлығы жоғары мұнай кен орындары үшін егжей-тегжейлі талданған. Полимерлердің байқалған жоғары қабылдануы қасиетін түсіндіруге ерекше көңіл бөлінді. Өзекті мұнай бағасымен технологияның тиімсіздігін растау үшін кейбір белгілі ASP жобалары үшін техникалық-экономикалық негіздеме жүргізілді. Сонымен қатар, біз үш Қазақстандық мұнай кен орны үшін мұнай қышқылының сандық талдауын жасадық.

Кілт сөздер: полиакриламид, полимерлік суландыру, химиялық мұнай ұлғайту әдістері, сілті/беттік белсенді зат/полимер (ASP) тасқыны, техникалық-экономикалық негіздеме.

# М.С. Сагындиков, Р.М. Кушеков, Р.С. Серайт

# Обзор важных аспектов и характеристик полимерного заводнения в сравнении с ASP заводнением

Полимерное заводнение является многообещающим и эффективным химическим методом увеличения нефтеотдачи (хМУН). Полимерное заводнение особенно эффективно, когда щелочь/ПАВ/полимерное заводнение (ASP) нерентабельно и вызывает серьезные проблемы на месторождении (солеотложения, снижение межремонтного периода, проблемы с приемистостью, трудноразрушаемые эмульсии). В последних литературных источниках упоминается о ~30 полевых испытаний полимерного заводнения. В большинстве из них сообщается о техническом успехе. Несмотря на то, что полимерное заводнение применяется уже ~60 лет, оно все еще требует дальнейших исследований для совершенствования. Данная статья описывает важные аспекты и характеристики полимерного заводнения на основе обзора последних проектов в сочетании с опытом месторождения Каламкас. В обширном литературном обзоре рассматривается диапазон применимости по температуре, минерализации пластовой воды, выбору источника воды, свойствам нефти, типу пласта и проницаемости. Выбор источника воды играет важную роль при разработке пилотного/коммерческого проекта и является одним из наиболее ответственных технико-экономических решений. Дизайн полимерных оторочек был подробно проанализирован, особенно для месторождений высоковязкой нефти, где выбранное соотношение вязкости нефти и полимера намного меньше единицы. Особое внимание уделено разъяснению наблюдаемой высокой приемистости полимеров. Проведена технико-экономическая оценка по некоторым известным ASP проектам для подтверждения нерентабельности технологии при текущих ценах на нефть. Кроме того, мы провели анализ кислотного числа нефти трех казахстанских нефтяных месторождений для скрининга ASP заводнения.

*Ключевые слова*: полиакриламид, полимерное заводнение, химический метод увеличения нефтеотдачи (хМУН), щелочь/ПАВ/полимерное (ASP) заводнение, технико-экономическое обоснование (ТЭО).

### Information about authors\*

**Sagyndikov, Marat Serikovich** (*corresponding author*) — PhD student. Satbayev University, Satpayev str., 22, 050013, Almaty, Kazakhstan; e-mail: Sagyndikov.marat.s@gmail.com; https://orcid.org/0000-0003-0086-723X:

**Kushekov, Ruslan Maratovich** — Engineer at Enhanced Oil Recovery Service. LLP "KMG Engineering" "KazNIPImunaygas", 35 mcr. b. 6/1, 130000, Aktau, Kazakhstan; e-mail: ruslan.kushekov@gmail.com; https://orcid.org/0000-0001-9922-0158;

Seright, Randall Scott — Senior Engineer and Associate Director of the New Mexico Petroleum Recovery Research Center, Ph.D. degree in Chemical Engineering from the University of Wisconsin (Madison): Adjunct Professor at New Mexico Tech's Petroleum Engineering Department, Socorro, 801 Leroy Place, 87801, NM, USA; e-mail: randy.seright@nmt.edu; https://orcid.org/0000-0003-1734-5155

<sup>\*</sup>The author's name is presented in the order: Last Name, First and Middle Names